

#### **TOUCH ART REMOTE SWITCH 4 ZONE RS485**

(T13 104 C)

#### **Technical Manual**



#### **DESCRIPTION:**

Toyama Touch Art switches are intelligent control devices that provides convenient and comfort to the user. Usage of SMD components not only ensures reliability but also makes the product highly compact for its functionality and features. The use of SMPS (Switch Mode Power supply) makes the Touch Art switches operational across countries from North America having 127V supply to European/Asian countries having 230V supply without any field setting. The various functions can be performed from the wall unit or hand held IR remote. RS485 Network switches to operate with Toyama home gateway through wired RS485/232 interface for Automation.

## **TECHNICAL DATA:**

Power Source : 90-270V/AC

• Power Frequency : 50-60Hz

Number of Switching Zones : 4

Load per switching zone : GLS bulbs 1000W

Halogen lamps 300W

Fluorescent lamps 4 fittings

Remote Operating range : 25 Feet

• Operating Temperature : -10 to +55 °C

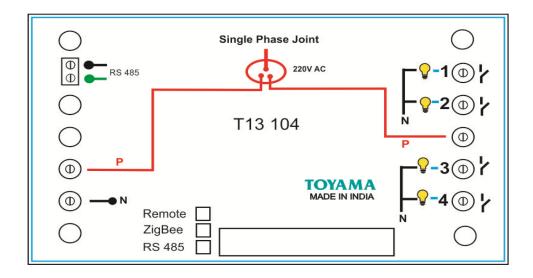
Standby power Consumption : <10mW</p>

• RS485 Port : 1 No

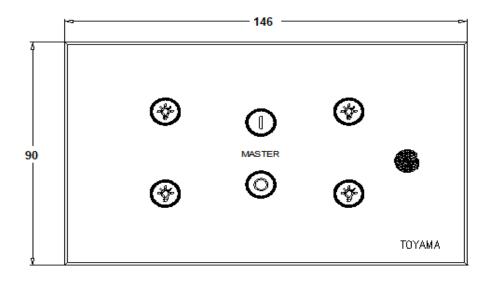
Communication : Toyama Protocol

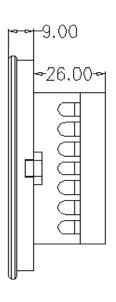


## WIRING DIAGRAM:



## **MECHANICAL DIMENSIONS:**





# **Note: Suitable For**

- Mounting metal box for the device 4 Module (75mmX140mmX50mm)
- Use 1.5 Sq.mm flexible wires for Phase, Neutral & Load connections.