

### **TOUCH ART REMOTE SCENE MAKER 6+1SCENE**

(T13 706)

#### **Technical Manual**



### **DESCRIPTION:**

Toyama Touch Art switches are intelligent control devices that provides convenient and comfort to the user. Usage of SMD components not only ensures reliability but also makes the product highly compact for its functionality and features. The use of SMPS (Switch Mode Power supply) makes the Touch Art switches operational across countries from North America having 127V supply to European/Asian countries having 230V supply without any field setting. The various functions can be performed from the wall unit or hand held IR remote.

### **TECHNICAL DATA:**

• Power Source : 90 - 250V/AC

• Power frequency : 50-60 Hz

• Number of Scenes : 6 +1 Scenes

• Communication protocol : RS 485

• Number of TA Devices with

RS485 to be connected : 1 to 15 no's

Remote operating range : 25 feet

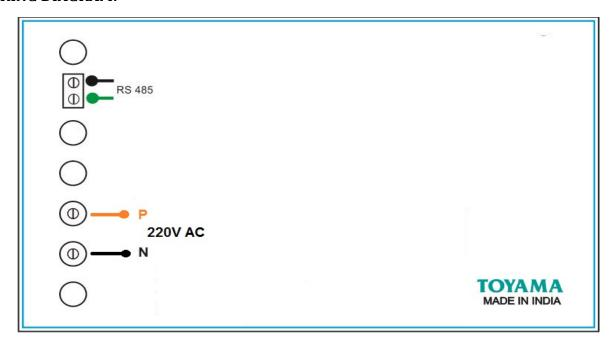
• Power consumption of wall unit : < 10 mw

• Operating Temperature : -10°C to +55°C

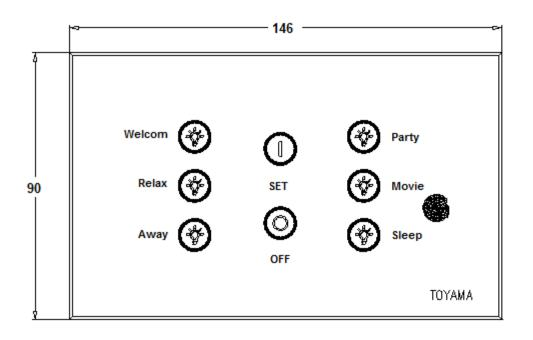
Standby power Consumption : <10mW</li>

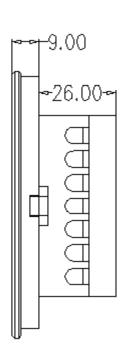


## **WIRING DIAGRAM:**



# **MECHANICAL DIMENSIONS:**





# **Note: Suitable For**

- Mounting metal box for the device 4 Module (75mmX140mmX50mm)
- Use 1.5 Sq.mm flexible wires for Phase, Neutral & Load connections.

# TOYAMA CONTROLS & SYSTEM PVT LTD