

Touch Art Bell Switch (T13 101B)

Technical Manual



Product Overview:

Toyama Touch Art switches are intelligent control devices that provides convenient and comfort to the user. Usage of SMD components not only ensures reliability but also makes the product highly compact for its functionality and features. The use of SMPS (Switch Mode Power supply) makes the Touch Art switches operational across countries from North America having 127V supply to European/Asian countries having 230V supply without any field setting. The switch will withstand a voltage of 440V for 3 minutes. The various functions can be performed from the wall unit or hand held IR remote. Option is available for the switches to operate with home gateway through Wireless Zigbee protocol or wired RS485/232 interface for Automation.

Technical Specification:

Power Source : 90-270V/AC

• Power Frequency : 50-60Hz

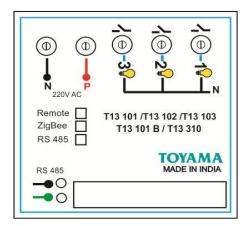
Number of Zones : 1

Operating Temperature : -10 to +55 °C

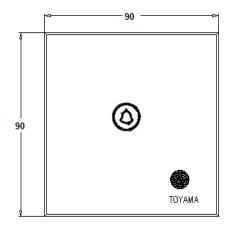
• Standby power Consumption : <10mW

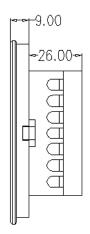


Wiring Diagram:



Dimensions:





Note: Suitable For

- Mounting on 2 module metal box (75mmX75mmX50mm)
- Use 1.5 Sq.mm flexible wires for Phase, Neutral & Load connections.

Safety Warnings:

- If the input voltage increases to 440V the device will burn.
- Each on/off circuit is rated to 1A **resistive** load only. If the load is greater than the specification the device will be damaged and will no longer functions.
- If a direct short is created on the output /load, the device will be damaged and will no longer functions.

Standard Warranty:

• Toyama offers a standard 12 months limited warranty on all the Touch Art switches.